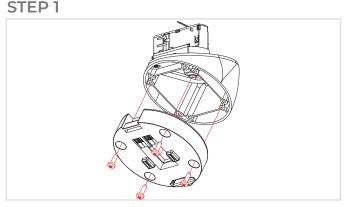


Light track adapter mount for ATEO4M - Smart 3-Phase Track

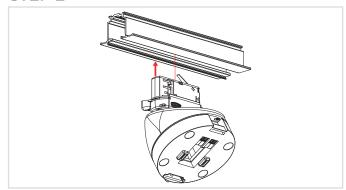
The RMA45M is an adapter for assembling ATEO4M loudspeakers* on lighting track rails which are commonly used in installations such as retail environments. The angled construction offers optimal possibilities for inclination in any direction. A mechanical connection is provided, without having any electrical connection between the loudspeaker and the lighting track rail. It is compatible with smart 3-phase lighting track rails from most major brands including Eutrac, Staff, Nordic, Global, Ivela and Stucchi.

*ATEO4M loudspeaker not included with RMA45M.



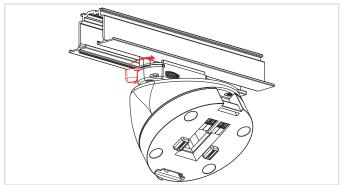
The first step is mounting the supplied wall mount to the light track adapter mount. The wall mount has to be fixed by four screws in a quadrangular shape. Distance between mounting holes are shown ATEOXM User Manual.





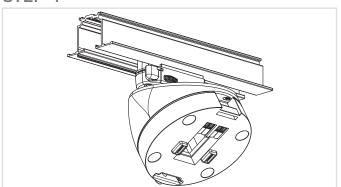
The the combined mounting system can be inserted through the light track rail directly as can be seen in the visual.

STEP 3



When inserted in the rail, slide the lock on the side to counter-clockwise and lock it.

STEP 4



The light track adapter is now locked in place and ready for getting the ATEO4M speaker assembled. Mount the ATEO4M speaker to the combined CleverMount+™ and RMA45M. ATEO4M has two connection latches on it and those connection latches should be placed to attachment points on CleverMount+™ mounting system.

When the mounting is done correctly, connecting blades of mounting system will be mated with ATEO4M and a clicking sound will be heard.